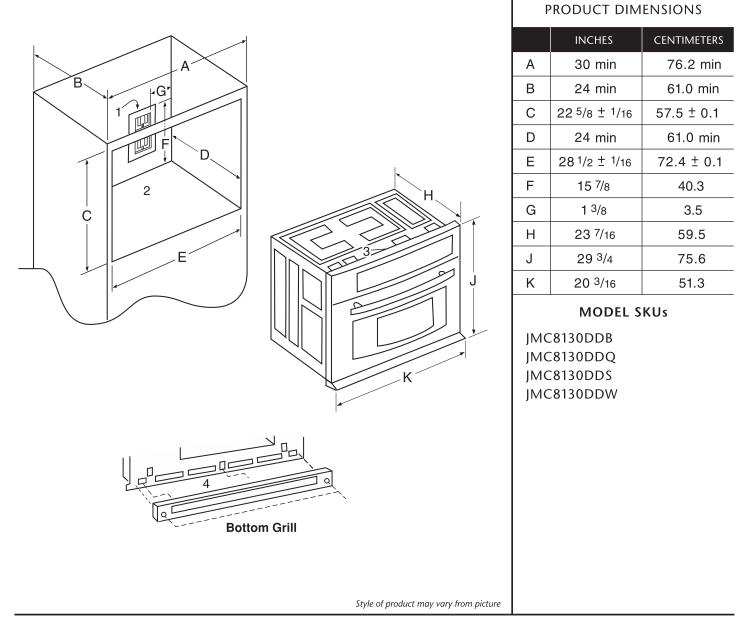


JENN-AIR | BUILT-IN MICROWAVE OVEN



NOTES:

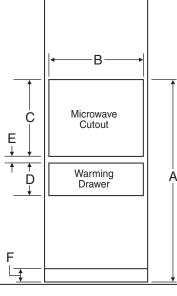
- 1. Properly Polarized and Grounding Outlet
- 2. 5/8" Plywood Floor (Must Support 100 pounds)
- 3. Do not block air intake slots along top of oven.
- 4. Do not block exhaust slot along bottom of oven.

Electrical requirements: Adequately wired individual 240V A/C, 60Hz approved electrical circuit. Use required fuse (15 amp) or comparable circuit breake



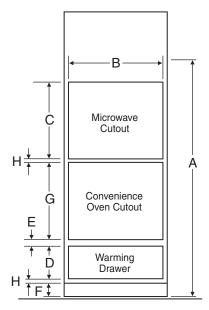
BUILT-IN MICROWAVE OVEN INSTALLATION OPTIONS

JMC8130 MICROWAVE AND WARMING DRAWER INSTALLATION



DIM A = 59 1/4" (150.5 cm)

JMC8130 MICROWAVE, JJW7530 CONVENIENCE OVEN AND WARMING DRAWER INSTALLATION

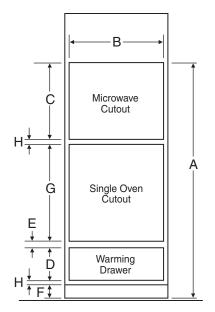


DIM A (With Warming Drawer) = 62 1/2" (158.8 cm) DIM A (Without Warming Drawer) = 59 1/4" (150.5 cm)

NOTES:

1. Between Cutouts.

JMC8130 MICROWAVE, SINGLE WALL OVEN AND WARMING DRAWER INSTALLATION



DIM A (With Warming Drawer) = 69" (173.6 cm) DIM A (Without Warming Drawer) = 59 1/4" (150.5 cm)

PRODUCT DIMENSIONS

	INCHES	CENTIMETERS
В	28 ¹ /2	72.4
С	22 ⁵ /8	57.5
D	9 1/4	23.5
E ¹	2	5.1
F	4	10.2
G	29 ¹ /8	74.0
H ¹	1	2.5

Important: Because of continuing product improvements, Jenn-Air[®] reserves the right to change specifications without notice. Dimensional specifications are provided for planning purposes only. For complete details see installation instructions that accompany each product before selecting cabinetry, making cutouts or beginning installation.